All the World's a (Hyper)Graph: A Data Drama

Corinna Coupette Max Planck Institute for Informatics Saarbrücken, Germany Jilles Vreeken CISPA Helmholtz Center for Information Security Saarbrücken, Germany Bastian Rieck Institute of AI for Health Helmholtz Munich Munich, Germany

Abstract

We introduce HYPERBARD, a dataset of diverse relational data representations derived from Shakespeare's plays. Our representations range from simple *graphs* capturing character co-occurrence in single scenes to *hypergraphs* encoding complex communication settings and character contributions as hyperedges with edge-specific node weights. By making multiple intuitive representations readily available for experimentation, we facilitate rigorous *representation robustness checks* in graph learning, graph mining, and network analysis, highlighting the advantages and drawbacks of specific representations. Leveraging the data released in HYPER-BARD, we demonstrate that many solutions to popular graph mining problems are highly dependent on the representation choice, thus calling current graph curation practices into question. As an homage to our data source, and asserting that science can also be art, we present all our points in the form of a play.

DRAMATIS PERSONÆ

AUTHORS. REVIEWER, a reader. } Persons in the Induction. CREATURE, a curious mind. HYPERBARD, a faun, sovereign of spirits. GRAPH, a gentle spirit. PROFESSOR, SENIOR RESEARCHER, COLLEAGUE. TUTOR, SECRETARY, DEADLINES. Part of the Community.

SCENE.—Sometimes in the Community; and sometimes in the forest.

INDUCTION.	With full documentation as Appendix.	7
SCENE I.—Between submission and decision.	Raw data stem from all of Shakespeare's plays [13],	8
Enter REVIEWER and AUTHORS.	We model them as graphs in many ways,	9
<i>Rev.</i> What is this? Is this not against the rules?	And demonstrate representations matter.	10
Auth. The columns? These are only simple tables.	The data readily accessible [5],	11
They serve to help us implement blank verse.	All code is publicly available [6].	12
The script-sized numbers count the spoken lines,	What follows, to avoid redundancy,	13
They disappear when folks use prose at times.	Conveys our main ideas, as you will see	14
We introduce a novel dataset.	A tragedy in the Community.	15

1 2

3 4

5 6

	ACT I.	Cre. But why?
	SCENE I.—The Community. PROFESSOR's office.	First Dea. Why what?
	Enter SENIOR RESEARCHER and TUTOR, bearing a	Sec. Dea. It's pressure making diamonds.
	barrow. On the barrow, a swooning CREATURE, feeble	Third Dea. We set incentives, we're just here to help!
	but breathing.	<i>Prof.</i> I'll leave you with them, then, you'll get familiar.
16	Tut. They must have hit a rock while on our problem.	And when you're done, make sure to put my name.
17	Sen. R. Did they get hurt? Who are they, anyway?	Exit. DEADLINES surround CREATURE, who shakes.
	They put down the barrow.	<i>Cre.</i> Fie, get thee off me!
	Enter PROFESSOR and SECRETARY.	FIRST DEADLINE comes closer, breathing down CREA-
18	<i>Prof.</i> What is this fuss? Did they get an appointment?	TURE's neck. The CREATURE freezes.
19	Another rescue? Do they know to code?	Cre. I said no!
20	<i>Tut.</i> Should we employ them?	They strike at FIRST DEADLINE, then faint in fatigue.
	<i>Prof.</i> What, you mean by contract?	FIRST DEADLINE staggers and retreats. All other
21	Sen. R. It seems that they are really good with graphs.	DEADLINES disappear into the distance.
22	Prof. All right—	II.
	CREATURE moves.	SCENE III.—The forest, in CREATURE's dream.
	<i>Tut.</i> Be quick, they wake!	Enter HYPERBARD, with a lute.
	Sec. I'll get the forms.	<i>Hyp.</i> What beauty are these woods! In every tree
	Exit SECRETARY.	Lives past enshrined and calling the observant.
	CREATURE shuffles, sighs, and sits up.	The devil? Angels lie in all these details.
23	<i>Prof.</i> Welcome to the Community!	Look at the fragile bark, the fractal branching,
23	[They smile generously.]	The posture, parasites—And see the leaves!
24	Cre. The what?	Colors, shapes, textures—all varieties.
24 25	Where am I—Why is everything so clean? Wasn't I	The fauna—beetles, rodents, insects, birds,
25	chasing bugs, out in the woods? Or roaming pastures,	Thriving together in their interaction.
	playing in the mud? I fail to recollect; I must be dream-	
	ing. So is this but a nightmare? Or a prison?	<i>They strike a chord on their lute.</i> <i>Hyp.</i> From all there is, let there be data!
20	Am I a hostage?	
29		As data points, we demarcate these trees
30	<i>Prof.</i> Fellow, you are free!	And put them into known categories.
~ .	<i>Re-enter</i> SECRETARY, <i>handing</i> PROFESSOR <i>the forms</i> .	They mark the selected trees with leaves of various $f(x) = f(x)$
31	<i>Prof.</i> Just sign here, will you?	shapes (Fig. 1).
	They point to a field in the forms. CREATURE signs.	<i>Hyp.</i> Each tree is full of life, full of relations,
	<i>Prof. and Sen. R. [in synchrony]</i> Welcome to your PhD!	To capture this, we need representations.
	Exeunt.	They strike another chord. Enter GRAPH.
		Gra. You called me, honor?
	SCENE II.—CREATURE's office.	<i>Hyp.</i> Will you, docile spirit,
	Enter CREATURE, closing the door. They pace about the	Transform these trees to yield discoveries?
	room, then settle before the window.	Gra. Your honor, master, mistress, sure I can
32	<i>Cre.</i> So here I stand; and I can do no other? Little do	But there are many different transformations
	I remember of my roots. Well, elsewhere sure they lie,	Among the flurry, which one do you choose?
	but must I cut them? How will I learn this play, and play	<i>Hyp.</i> Why choose but one when there exist so many?
	my part?	How do we even know which one to pick?
	Knocking.	Gra. Sir, madam, with respect, your speech is madness!
36	Cre. Come in!—[Aside] Stay out!	Did you not call me to produce your truth?
	Enter COLLEAGUE.	<i>Hyp.</i> What truth? Your transformations are but shadows
37	<i>Col.</i> Hello, how are you? You must be the new one!	Of essence vested with complexity
38	You work on graphs, or that's what I've been told?	Cast on the narrow walls of our perception
39	They said you came from outside, from the forest.	And varied as you shift and change your light.
40	Well, better not go back—here, we do trees.	Gra. I hear your words but struggle with their meaning.
41	<i>Cre.</i> What does that mean?	Which output do you want me to obtain?
42	Col. We like to operate with clear-cut questions,	<i>Hyp.</i> To every data point associate
43	Employing very powerful abstractions.	A set of transformations as its data.
44	To be successful, publish many units,	Such that in all our future inquiries
45	At top-ranked venues, making single points.	We treat not only one but many shadows.
46	Evaluate on standard datasets,	Each partly blind, together they create
47	And over-promise, then, to hedge your bets.	A truer truth than commonly considered.
48	<i>Cre.</i> So, this is science?	Gra. Your honor, as a practicality
	<i>Col.</i> It is how things work.	We can't enumerate exhaustively.
	Exit COLLEAGUE.	Among the myriad possibilities
	Enter Professor with DeadLines.	You still will have to choose some transformations.
49	<i>Prof.</i> So let me introduce you to your guardians.	<i>Hyp.</i> Fair spirit, as an overarching goal,
50	We call them DEADLINES—never mind the name.	All our representations should be faithful.
51	They form the circle of scientific life,	Among the transformations that you see,
52	And soon will be your greatest motivators.	How do they differ systematically?
53	As papers pave your path to graduation,	Screaming heard. HYPERBARD and GRAPH vanish.
54	Your thinking becomes music to their beat.	CREATURE wakes.

strike at FIRST DEADLINE, then faint in fatigue.	
T DEADLINE staggers and retreats. All other	
DLINES disappear into the distance.	
CENE III.— <i>The forest, in</i> CREATURE's dream.	
· HYPERBARD, with a lute.	
p. What beauty are these woods! In every tree	61
past enshrined and calling the observant.	62
levil? Angels lie in all these details.	63
at the fragile bark, the fractal branching,	64
posture, parasites—And see the leaves!	65
rs, shapes, textures—all varieties.	66
auna—beetles, rodents, insects, birds,	67
ing together in their interaction.	68
strike a chord on their lute.	
p. From all there is, let there be data!	69
ata points, we demarcate these trees	70
put them into known categories.	71
mark the selected trees with leaves of various	
es (Fig. 1).	
p. Each tree is full of life, full of relations,	72
pture this, we need representations.	73
strike another chord. Enter GRAPH.	
a. You called me, honor?	74
<i>p</i> . Will you, docile spirit,	75
form these trees to yield discoveries?	76
a. Your honor, master, mistress, sure I can	77
here are many different transformations	78
ng the flurry, which one do you choose?	79
<i>p</i> . Why choose but one when there exist so many?	80
do we even know which one to pick?	81
a. Sir, madam, with respect, your speech is madness!	82
you not call me to produce your truth?	83
<i>p</i> . What truth? Your transformations are but shadows	84
sence vested with complexity	85
on the narrow walls of our perception	86
varied as you shift and change your light.	87
a. I hear your words but struggle with their meaning.	88
h output do you want me to obtain?	89
<i>p</i> . To every data point associate	90
of transformations as its data.	91
that in all our future inquiries	92

55

56

57

58

59

60

93

94

95

96

97

98

99

100

101 102

103

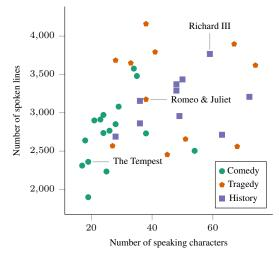


Figure 1: Number of spoken lines vs. number of speaking characters in the 37 plays by William Shakespeare. Each point corresponds to a play for which we provide 18 different (hyper)graph representations.

ACT II.

SCENE I.—*The Community. In the dining hall.* PROFESSOR, SENIOR RESEARCHER, and COLLEAGUE seated at a table. Enter CREATURE, carrying a tray.

- 104 *Col.* Hey fellow, please come join us, have a seat! CREATURE, *jolted from their thoughts, obeys with reluctance.*
- 105 Sen. R. They told me you submitted, so, good cheer!
- 106 *Col.* Next time, though, try to not scare SECRETARY.
- 107 *Prof.* Now fate lies with the review gods, almighty
- 108 And they select not just for quality.
- 109 Regardless of their upcoming decision,
- 110 You'll get this published, well, eventually. *Cre.* That's comforting.
- 111 *Col.* Well, it is how things go.
- 112
 Prof. My admin work is calling.

 Sen. R.
 And mine, too!

 Exeunt PROFESSOR and SENIOR RESEARCHER.
- Awkward silence.
 Cre. May I ask you something? Here in the Community, how do you get your data? You hardly go outside...
- *Col.* What do you mean? We grab it from the shelves.
- 116 There's shelves for almost every data type.
- ¹¹⁷ For graphs, e.g., there's OGB [8], and SNAP [11],
- KONECT [10], and TUD [12], and Netzschleuder [14],
- 119 And finally, Network Repository [15].
- 120 *Cre.* Hold on, you are confusing me. How do the graph shelves get their data, then?
- 122 *Col.* You really ask the weirdest things. I guess
- 123 They send some hunter-gatherers to catch
- 124 Or pick the graphs they find out in the wild.
- 125 *Cre.* You make it sound like graphs exist, for real. But are they not defined by their observers?
- 127 *Col.* Who are you? Not the Spanish Inquisition?
- 128 All graphs have nodes and edges, that's what matters.
- 129 Sometimes they come with weights or attributes.
- 130 Semantics—God, who cares?—graphs are abstractions,
- 131 And abstract data is our working truth. *Exeunt.*

SCENE II.—CREATURE's office.

In a corner, on the floor, CREATURE, in contemplation.

Cre. What canny creatures met my febrile mind. That friendly faun, the gentle spirit, exchanging such profound considerations. I wish I could have stayed a little longer—instead, I'm left to draw my own conclusions. What graph shadows could I create by shining different lights on what there is? It seems the sensible depends on the semantics.

They close their eyes, following their thoughts.

Cre. When we transform reality to math,	139
Graphs are but outputs, in-phenomena.	140
The myriad transformations that we see,	141
How do they differ systematically?	142
For now, we shall distinguish three dimensions.	143
First, our <i>semantic mapping</i> —Nodes and edges:	144
What types of entities do we assign?	145
Second, our granularity—What are	146
Our modeling units for semantic mapping?	147
And third, our <i>expressivity</i> : What more	148
Do we attach to all our modeling units?	149
Directions, weights, and multiplicities,	150
Or attributes and cardinalities	151
What universe! Haec facta, fiant data.	152
Tracing coordinate axes with their fingers, they sigh.	

Cre. All these distinctions, it appears, are known in the Community [18]. And yet, the knowledge seldom heeded—graph data shelves are filled with all these captive singular truths. We hardly hold what that free faun foresaw: For every data point, a set of transformations as its data. I wonder why. *Exit.*

SCENE III.—COLLEAGUE's office. COLLEAGUE, trimming a bonsai with scissors. Col. Alas, they really want documentation? 158 CREATURE steps into the door frame, unnoticed. Col. A datasheet [7]? Well-all the world is data, 159 And all we care for merely data points; 160 They get created, updated, deleted, 161 And every data point plays many parts, 162 Its fate being seven stages. First, motivation 163 Defining purpose or specific tasks. 164 Then composition, sketching the raw data 165 And telling people where it was obtained, 166 If anything's amiss. And then collection, 167 How did we get each single data point, 168 And what else did we check. Then preprocessing, 169 Full of strange quirks and idiosyncrasies, 170 But made that it looks principled. Then uses, 171 What all things did we do, what could have been. 172 And what should not be done. Then distribution, 173 If, when, and how will we make data public, 174 Restrictions by third parties, if imposed, 175 And also all the laws. Last stage of all, 176 That ends this template documentary, 177 Is maintenance and hosting and support, 178 Sans updates, sans errata, sans comment. 179 CREATURE retires, flabbergasted. COLLEAGUE stashes the stunted bonsai into a shelf.

Exit.

132

153

	SCENE IV.—CREATURE's office.	Accounting now for expressivity,	238
100	Enter CREATURE, restless.	These edges may be binary or multi,	239
180	<i>Cre.</i> This stream of observations leaves me drown-	Or weighted by lines spoken, Fig. 3b.	240
	ing in confusion. If <i>Is</i> is not what <i>Ought</i> , how can <i>Is</i>	The outcome, evident from Fig. 3c,	241
	be? What is this thing they call Community? Am I misguided am I wrong to doubt that I belong?	Is far from what we had initially.	242
104	misguided, am I wrong—to doubt that I belong?	Thus, even for just one semantic mapping,	243
184	Two souls, alas, are dwelling in my breast,	And R. and J. as a specific case:	244
185	And each one seeks to rule without the other.	We see at least six decent transformations,	245
186	The one a falcon, fierce and fighting fetters,	Statistics differing tremendously.	246
187	That's dreaming of faun's forest, flying free,	<i>Hyp.</i> So is this all? <i>Cre.</i> Oh, that is but the start!	247
188	The other a caged chary canary,		240
189	That calmly, coyly, cheerfully chants chatters.	Thus far, we've had just characters as nodes.	248
100	They open the window and balance on the window sill.	One possible complaint with this approach	249
190	<i>Cre.</i> Should there be spirits roaming through the air,	Is that it gives us artificial cliques.	250
191	I beg they lift the spell of my despair.	Instead, we could in our semantic mapping	251
	They jump.	Consider also parts of plays as nodes,	252
	SCENE V The forest	Transforming plays into bipartite graphs,	253
	SCENE V.— <i>The forest.</i>	Whose edges signal character occurrence.	254
	GRAPH tending to a mat of moss. On the mat, CREA-	Then granularity, Fig. 4a–b, Concerns the nodes, but sometimes also edges.	255
102	TURE, somnolent. Enter HYPERBARD.		256
192	<i>Hyp.</i> So few return once captured by Its magic!	In terms of expressivity, we could	257
193	<i>Gra.</i> Playing that dream was worth it, after all.	Again attend to weights, and represent	258
194	<i>Cre.</i> Is this a dream no more? Do you exist?	Directionality, see Fig. 4c,	259
195	<i>Hyp.</i> Depends on your philosophy. But see,	With greater ease than in the one-mode case—	260
196	My GRAPH says you have interesting ideas.	To model single <i>speech acts</i> , too, as edges.	261
197	So tell me, how would <i>you</i> transform these trees	<i>Hyp.</i> Now, that is quite a lot—so are you finished?	262
198	To bear the fruit of new discoveries?	<i>Cre.</i> Respectfully, the best is yet to come!	263
199	<i>Cre.</i> Did you not eavesdrop on my ruminations,	Conceptually, all I have just described	264
200	Distinguishing between those three dimensions?	Can be derived from a more general model.	265
201	Semantic mapping, granularity,	All graphs, regarding expressivity $F_{\text{const}} = \{f_{n}(t, 0)\}$ on continuity	266
202	And expressivity—put abstractly?	Force ' $\in \{1, 2\}$ ' on cardinality	267
203	<i>Hyp.</i> I heard, but what does it all mean in practice?	Of edges—	268
204	<i>Cre.</i> Let's walk through an example. Take this tree:	Hyp. Marvelous mathematically!	200
205	The Tragedy of R. and J.—a play.	<i>Cre.</i> But artificial, thinking critically.	269
206	When modeled <i>Les Misérables</i> -y [9], the nodes	The interactions in your vivid woods—	270
207	Are characters, and edges—co-occurrence.	How many of them are bilateral?	271
208	That's one semantic mapping, hold this fixed.	This common cardinality constraint:	272
209 210	Then, as to granularity, we ask What unit should determine co-occurrence?	Let's do away with it! <i>Hyp.</i> Then what remains?	273
	The first—most common—option is: a scene.	<i>Cre.</i> A set system—a <i>hypergraph</i> , they say [4],	274
211 212	And here, much modeling ends, unfortunately:	We visualize its power in Fig. 6.	274 275
212	Max simple graphs, min expressivity.	Confusingly: All graphs are hypergraphs	275
213	<i>Hyp.</i> But does this not reveal essential structure?	But not vice versa.	270
214	<i>Cre.</i> It smudges all the details, Fig. 2a!	<i>Hyp.</i> Do we need this, GRAPH?	211
215	Do the play's namesake heroes co-occur	<i>Gra.</i> Well, some found hypergraphs to be quite handy	278
210	No more than Montague and Capulet?	To capture higher-order interactions $[1, 2, 3]$.	278
217	<i>Hyp.</i> So should we count-weight edges, Fig. 2b?	They certainly are more intuitive	280
219	<i>Cre.</i> Or introduce edge multiplicity.	Than making cliques of multi-arities,	281
220	The multigraph perspective would allow us	Or else treating relations, too, as nodes.	282
220	To treat—Fig. 2c—co-occurrence weights.	<i>Cre.</i> We can go far with <i>graphs</i> but don't know yet	283
222	In our setting, this could, e.g., mean	Just how much further we can get with <i>hyper</i> .	284
223	The count of spoken lines in every scene.	Observe the beauty in these hypergraphs:	285
223	But that is basic expressivity—	They readily entail <i>all</i> transformations!	286
225	We yet have to treat granularity.	From their perspective, what first we discussed	287
226	To illustrate, in Fig. 3a, we draw	Are <i>clique expansions</i> , and our next ideas	288
227	The co-occurrence only for Act III.	Are known as <i>star expansions</i> [17]—see, in sum,	289
228	The Capulets and Romeo appear	Fig. 5, and our proposals in Tab. 1.	290
229	To interact too much—this sparks suspicion.	<i>Hyp.</i> Things hyper, in their generality,	291
230	<i>Hyp.</i> You mean we're introducing information?	They seem to suit my woods quite naturally.	292
231	<i>Cre.</i> And hiding what there really is to see!	<i>Gra.</i> But sovereign, as a practicality,	293
232	The scene is far too coarse a modeling unit,	There's hardly any software letting us	294
233	Quite often is there movement in between.	Compute with hypergraphs conveniently!	295
234	We must keep track of entries and of exits	<i>Hyp. and Cre. [in synchrony]</i> Who are you, the	296
235	To capture interactions faithfully.	Community?	
236	Each part confined by any two such changes,	Gra. I'm sorry.	
237	A stage group, separately defines an edge.	Exeunt.	

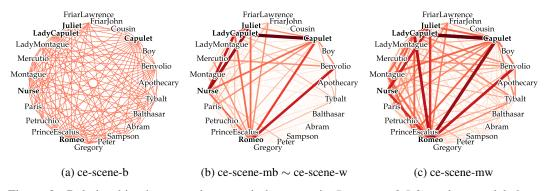


Figure 2: Relationships between the named characters in *Romeo and Juliet* when modeled as binary (a), count-weighted (b), and line-weighted (c) co-occurrence networks, resolved at the scene level, where we highlight the protagonists appearing in Act III, Scene V. The binary representation is a classic hairball, while the count-weighted representation and the line-weighted representation provide more nuance. In (c), the strikingly strong connection between Romeo and Capulet is partly due to Act III, Scene V, where both characters appear but *do not meet* on stage.

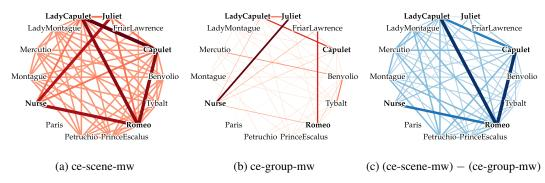


Figure 3: Line-weighted co-occurrence network of the named characters in Act III of *Romeo and Juliet*, resolved at the scene level (a) and at the stage group level (b), as well as the difference network between the two (c), where we highlight the protagonists appearing in Act III, Scene V. The coarse-grained representation overestimates the co-occurrence between Romeo and Juliet's parents, i.e., Capulet and Lady Capulet (a and c), while the fine-grained representation emphasizes Juliet's bond with the Nurse and Romeo's interaction with Friar Lawrence (b).

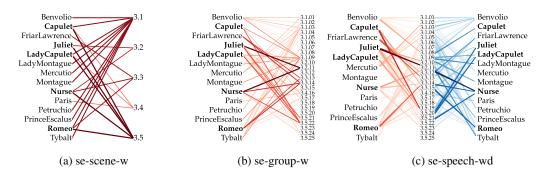


Figure 4: Weighted bipartite graph of named character occurrences in Act III of *Romeo and Juliet*, resolved at the scene level (a) and at the stage group level (b), as well as the directed weighted bipartite graph resolved at the speech act level, with character nodes split up into speakers and listeners for visual clarity (c), where we highlight the protagonists appearing in Act III, Scene V. While the coarse-grained representation overestimates Romeo's role in Act III, Scene V (a), the finer-grained representation again highlights Juliet's bond with the Nurse (b), and the directed representation reveals the hierarchical structure of their communication (c).

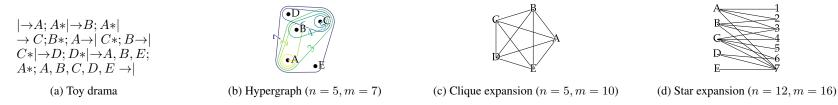


Figure 5: Relationship between hypergraphs, clique expansions, and star expansions, illustrated for a toy drama. In the toy drama, characters are capital letters, $\rightarrow X$ denotes entry, $X \rightarrow$ denotes exit, * denotes speech, | marks scene boundaries, ; marks activity boundaries, and , indicates several characters acting together.

Table 1: Overview of relational data representations provided with HYPERBARD for each play attributed to William Shakespeare, based on the TEI simple-encoded XMLs provided by Folger Digital Texts [13]. Unidirectional arrows indicate assignment; bidirectional arrows indicate bijection. We highlight the transformations most commonly used in the literature.

Representation	Semantic Mapping		Granularity	Expressivity
ce-scene-b ce-scene-mb ce-scene-mw	Nodes \leftarrow Characters		$\left. \right\} Edges \leftrightarrow Scenes$	Edge order Edge order, edge weights
ce-group-b ce-group-mb ce-group-mw	$\left\{ \begin{array}{l} \text{Edges} \leftarrow \text{Co-occurrence} \\ \end{array} \right\}$		$\left. \right\} Edges \leftrightarrow Stage groups$	 Edge order Edge order, edge weights
se-scene-b se-scene-w)	$\Big\} \operatorname{Nodes} (2) \leftrightarrow \operatorname{Scenes}$	Partial node and edge order Partial node and edge order; edge weights
se-group-b se-group-w	$\left\{ Edges \leftarrow Occurrence \right\}$	Nodes $(1) \leftarrow$ Characters Nodes $(2) \leftarrow$ Play parts	$\Big\} \text{ Nodes (2)} \leftrightarrow \text{Stage groups}$	Partial node and edge order Partial node and edge order; edge weights
se-speech-wd se-speech-mwd	$\left. \right\} \ Edges \leftarrow Information flow$		$ \left. \begin{array}{l} \text{Nodes (2)} \leftrightarrow \text{Stage groups} \\ \text{Edges} \leftrightarrow \text{Speech acts} \end{array} \right. $	Partial node order; edge weights, edge directions Partial node and edge order; edge weights, edge directions
hg-scene-mb hg-scene-mw			$\Big\} Edges \leftrightarrow Scenes$	Edge order Edge order, edge weights; edge-specific node weights
hg-group-mb hg-group-mw	$ \left. \right\} Edges \leftarrow Co-occurrence \\ \left. \right\} Nod $	$\left. \right\} \text{ Nodes} \leftarrow \text{ Characters} \\ \right\}$	$\Big\} Edges \leftrightarrow Stage groups$	Edge order Edge order, edge weights; edge-specific node weights
hg-speech-wd hg-speech-mwd	$\Big\} \ Edges \leftarrow Information flow$		$\Big\} Edges \leftrightarrow Speech acts$	Edge directions, edge weights Edge order, edge directions, edge weights

Representation abbreviations follow the pattern <model>-<aggregation>-<properties>, where model \in {ce: clique expansion, se: star expansion, hg: hypergraph}, aggregation \in {scene: play scene, group: stage group, speech: speech act}, and properties \subsetneq {b: binary edges, d: directed edges, m: multi-edges allowed, w: weighted edges}. Binary multigraph representations of clique expansions (ce-*-mb) can be transformed into weighted graph representations of clique expansions without multiedges (ce-*-w) using edge counts as weights, but only the multigraph representations can retain order information on edges.

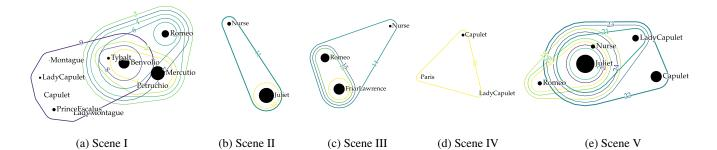


Figure 6: Line-weighted hypergraph resolved at the stage group level, separated by scene and restricted to named characters, for Act III of *Romeo and Juliet*. Edge labels denote stage groups, edge colors indicate edge order, and node sizes and edge widths are proportional to the number of spoken lines. From (e), it is visually clear that Romeo and Juliet's parents never meet in the balcony scene.

	ACT III.	ACT IV.	
	SCENE I.— <i>The forest</i> .	SCENE I.—The Community. CREATURE's Office.	
	CREATURE, squatting on a rock, sorting leaves.	Enter GRAPH, invisible, floating, trailed by CREATURE	
	Enter DEADLINES, invisible, at a distance.	and Hyperbard.	
297	First Dea. I told you! I could see from their submis-	Gra. What are we doing here? Did you not exit	333
	sion!	Precisely through this window here to flee	334
298	Third Dea. The poor thing-they adore the real world!	From all these straining office-worldly fights	335
299	Sec. Dea. No way that they will make me if we don't	To think, explore, discover, to be free?	336
300	Now intervene. So let us capture them,	<i>Hyp.</i> Don't tease them, spirit! We've discussed at length	337
301	Surround them, and restore the rhythmic cords,	The ends to which we undertook this trip.	338
302	By which we subjugate our sovereigns. Go!	You've seen the acts of hunter-gatherers	339
	They encroach on CREATURE, in silence, settling in a	As they bereave our natural habitat.	340
	triangle around them.	If we ignore them, they will seize control,	341
	FIRST DEADLINE <i>sings</i> .	And colonize our forest with their views	342
303	Come back to the office lands,	Of graph data as unambiguous truths.	343
304	Don't take a chance:	<i>Cre.</i> I'm confident we'll make them understand	344
305	Meta fair but be aware	The problem once they see our transformations.	345
306	In camera, better prepare	That future work in the Community	346
307	Fix your figures here and there;	May operate with more representations!	347
308	And review two the burden bear.	Enter PROFESSOR.	
309	<i>Cre</i> . Where should this music be? I know the beat.	<i>Prof.</i> What's all this noise? The rules! No visitations!	348
310	It sounds no more? No, it begins again.	<i>Cre.</i> Let me explain—	349
010	SECOND DEADLINE sings.	<i>Prof.</i> Save me your explanations!	0.0
311	To taller skies your metrics rise;	I want you in my office, now! And when	350
312	Publish, perish, stars are made;	We're done, this dirty stray thing must be gone!	351
313	Do not whine, stay in line,	<i>Exeunt</i> PROFESSOR <i>and</i> CREATURE.	
314	Otherwise your glory fade.	<i>Gra.</i> Your honor, I foresaw this would be dangerous.	352
315	Dutifully use your wit	<i>Hyp.</i> You see their wielding of authority?	353
316	And then submit.	So far up in the hierarchy, so long,	354
	Exeunt all but CREATURE.	And funeral their only honest feedback.	355
317	<i>Cre.</i> The ditty does remind me of my paper,	I'm not afraid, but let us maybe make	356
318	And all the future work yet to be done.	Our data case not at the top to start with.	357
	They rise.	<i>Gra</i> . When floating down the hall I think I saw	358
319	<i>Cre.</i> To flee or PhD—that is the question:	The perfect target for us to attack.	359
320	Whether our destiny lies in the system,	<i>Hyp</i> . What's with this war rhetoric?	360
321	To cling onto scientific ladder's rungs,	Gra. I'll be back.	
322	Or to renounce the reign of rules unwritten	Exit GRAPH. HYPERBARD settles by the office plant.	
323	And, by opposing, vanish. To flee, to think—		
324	To think, perchance discover. Ay, there's the rub,	SCENE II.—PROFESSOR's Office.	
325	For once outside the pithy paywalled castles,	Enter PROFESSOR and CREATURE.	
326	The giant's shoulders quickly out of reach,	<i>Prof.</i> The judgment's in, you have no time to spare:	361
327	For lack of funding. There's cautiousness	They hand CREATURE a sheet of paper.	
328	That crafts careers of so long strive,	<i>Prof.</i> Accept, well done, but now in camera's near.	362
329	And makes us rather swarm the conference streams	<i>Cre.</i> They're taking months, and now we're given days?	363
330	Than swim the savage seas so far uncharted.	Additional experiments? But how?	364
331	Thus mellow meal the mighty mills of science,	No space! What should I do about R2?	365
332	And conscience can coerce our compliance.	<i>Prof.</i> That's up to you—it will not change a thing.	366
	Exit.	<i>Cre. [Aside]</i> That's comforting.	367
		Exeunt.	

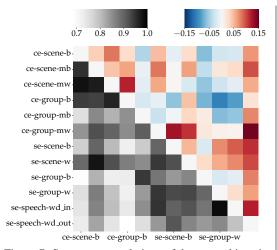


Figure 7: Spearman correlations of degree rankings in the clique and star expansions from Tab. 1 for *Romeo and Juliet* (bottom), and residuals after subtracting the average correlations in the HYPERBARD corpus (top).

SCENE III.—CREATURE's Office. HYPERBARD, engaging the office plant. 368 Gra. [Within] Watch out, they'll be here any minute now! Enter COLLEAGUE. Col. Congrats on that acceptance-wait! Who's this? 369 370 Hyp. What's in a name? I heard you work with data, We're colleagues, in a sense-I do the same 371 372 But mostly in the wild. So you're a hunter? Col. 373 Hyp. Far off! I roam reality's realms In search of structure that persists across 374 Perspectives 375 Col. By perspectives, you mean tools? Hyp. I mean representations, as for each 376 Phenomenon there's many paths to data. 377 378 I like to call each path a transformation, And transformation is my tested trade. 379 Col. Can you elaborate? What good is that? 380 Hyp. Let's take a look at, you would say, graph data. 381 Imagine that you have a tree-say, R. and J.-382 Col. That famous play? 383 Hyp. -And that you want to model The structure of its story as a graph. 384 Col. Well, obviously, each character's a node 385 And there's an edge between two nodes in case 386 They co-occur in more than zero scenes. 387 388 *Hyp.* But this is only one of many options. 389 And without dwelling on the details here, Fig. 8 reveals how even simplest things 390 Such as degree ranks differ with our choices. 391 The variations vary, too, Fig. 7, 392 Within a set of trees as data raw. 393 And-to conclude representation matters-394 Less simple transformations may support 395 More nuanced inquiries as in Fig. 9, 396 Or exploration over time, Fig. 10. 397 Col. You worry well, but then, so why should I? 398 What's in it for my publication record? 399 Enter PROFESSOR. Prof. What fool is this?

- 400 *Prof.* What fool is this? *Col. and Hyp. [in synchrony]* O that I were a fool! *Enter* CREATURE.
- 401 *Cre.* Did you discuss the problem with *the* data?

<i>Hyp.</i> I laid it out for them, to no avail.	402
Col. You surely got me thinking, but—	403
Prof. Enough!	
My patience is exhausted. Think? Produce!	404
[To Col.] You, give productive treatment to that thinker.	405
Exit COLLEAGUE with HYPERBARD.	
[To Cre.] And you, fix these few figures; faugh R2.	406
Exeunt.	

Act V.

SCENE I.—The Community. COLLEAGUE's Office. GRAPH, invisible, floating by the window. Enter COLLEAGUE, carrying a jar. Col. Those fecund thoughts shall find their fertile soil. 407 They empty the content of the jar onto the bonsai. Col. To ashes, ashes-dust to dust. Not me-408 Thus goes the system, let the system be. 409 Exit. GRAPH caresses the bonsai. Gra. Full many a transformation have I seen 410 Flatter the flora with their sovereign hand, 411 And sovereign's hand in spirit I'll have been 412 To help evaluate their promised land. 413 Community, defined as uninvolved 414 With hideous beauty born by Mother Earth 415 Begets solutions without problems solved 416 And burns the flame of wonder in Its dearth. 417 When culture counters nature, it prevails, 418 And builds its truths from rigid rigor bricks, 419 As myriad feeble fledglings it derails 420 Into the cave of engineering tricks. 421 For in the trenches of discovery, 422 To shatter shadows, meet obscurity. 423 Exit. SCENE II.—CREATURE's Office. Enter CREATURE. A deadline, and a deadline, and a deadline, 424 Creeps in this petty pace to publication, 425 To the last syllable of our defense. 426 They slew my GRAPH and choked my inspiration, 427 Our work is but a walking shadow thence. 428 The curiosity that drew me in 429 Now lies in dust. The lofty dreams I had 430 Of mindful monasterial devotion 431 To just the cause-no more. Out, out, sore studies! 432 Should I give up that which I know I love—to save 433 my love for it? And go in silence, not disturbing the Machine? Or should I stay to salvage my beloved-to, once on top, speak out, let nature in? My story, so it seems, a tragedy 437 In the Community: 438 All the world's a (hyper)graph. 439 Thus, I'll begin. 440

- They write.
 - 1. Graph data does not exist, it is defined.
 - 2. Semantic mapping, granularity, and expressivity are key ingredients to define graph representations.
 - 3. Many phenomena permit several graph representations.
 - 4. Graph data context matters for graph representations.
 - 5. Graph data representations matter for graph methods.
- 6. Hypergraphs are powerful.
- 7. HYPERBARD is free.
- 8

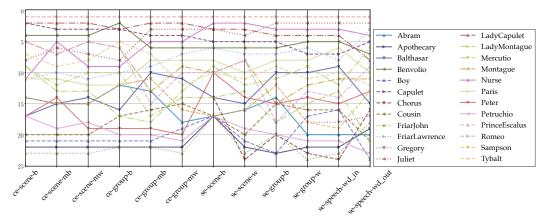


Figure 8: Named characters in *Romeo and Juliet*, ranked by their degree in the clique expansion (ce) and star expansion (se) representations from Tab. 1. We omit the se-speech-mwd representation because its ranking is equivalent to that of the se-speech-wd representation by construction. While Romeo is ranked first under all representations, the rankings differ, inter alia, in the prominence assessment of side characters, such as the Nurse or Friar Lawrence.

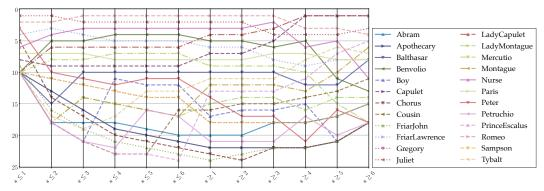


Figure 9: Named characters in *Romeo and Juliet*, ranked by their degree in the weighted hypergraph representation aggregated at the stage group level (hg-group-mw) when considering only hyperedges of cardinality at most *s* or at least *s*, for $s \in \{1, 2, 3, 4, 5, 6\}$. Hyperedges of cardinality at most 1 correspond to monologues. While Romeo and Juliet rank highest when including hyperedges of low cardinality, Capulet and Lady Capulet dominate when considering only less private settings.

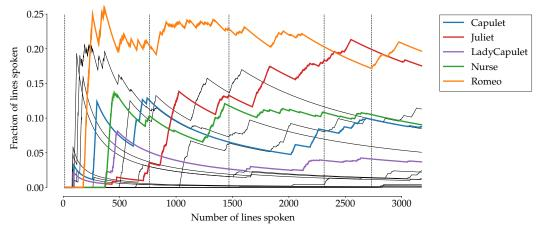


Figure 10: Prominence of named characters in *Romeo and Juliet* over time (excluding named servants), as measured by their fraction of spoken lines, derived from the hypergraph representation resolved at the speech act level (hg-speech-mwd). Dashed vertical lines mark the beginning of each act, and colored lines indicate protagonists of Act III, Scene V. From this perspective, Romeo is most prominent for most of the play, temporarily replaced only by Juliet for a period in Act IV and V.

References

- [1] Sinan G. Aksoy et al. "Hypernetwork Science via High-Order Hypergraph Walks". In: *EPJ Data Science* 9.1 (2020), p. 16.
- [2] Song Bai, Feihu Zhang, and Philip H.S. Torr. "Hypergraph Convolution and Hypergraph Attention". In: *Pattern Recognition* 110 (2021), p. 107637.
- [3] Federico Battiston et al. "The Physics of Higher-Order Interactions in Complex Systems". In: *Nature Physics* 17.10 (2021), pp. 1093–1098.
- [4] Claude Berge. *Hypergraphs: Combinatorics of Finite Sets*. North–Holland Mathematical Library 45. Amsterdam, The Netherlands: Elsevier, 1989.
- [5] [Dataset] Corinna Coupette, Jilles Vreeken, and Bastian Rieck. *Hyperbard: (Hyper)Graph Representations of Shakespeare's Plays.* Version 0.0.1. 2022. DOI: 10.5281/zenodo.6627159. URL: https://hyperbard.net.
- [6] [Code] Corinna Coupette, Jilles Vreeken, and Bastian Rieck. *Hyperbard: (Hyper)Graph Representations of Shakespeare's Plays.* Version 0.0.1. 2022. DOI: 10.5281/zenodo.6627161. URL: https://github.com/hyperbard/hyperbard.
- [7] Timnit Gebru et al. "Datasheets for Datasets". In: *Communications of the ACM* 64.12 (2021), pp. 86–92.
- [8] Weihua Hu et al. "Open Graph Benchmark: Datasets for Machine Learning on Graphs". 2020. arXiv: 2005.00687.
- [9] Donald E. Knuth. *The Stanford GraphBase: A Platform for Combinatorial Computing*. New York, NY, USA: ACM Press, 1994.
- [10] Jérôme Kunegis. "KONECT: The Koblenz Network Collection". In: Proceedings of the International Conference on World Wide Web. 2013, pp. 1343–1350.
- [11] Jure Leskovec and Rok Sosič. "SNAP: A General-Purpose Network Analysis and Graph-Mining Library". In: ACM Transactions on Intelligent Systems and Technology (TIST) 8.1 (2016), pp. 1–20.
- [12] Christopher Morris et al. "TUDataset: A Collection of Benchmark Datasets for Learning with Graphs". In: *ICML Workshop on Graph Representation Learning and Beyond (GRL+)*. 2020. arXiv: 2007.08663. URL: http://www.graphlearning.io.
- [13] Barbara Mowat et al., eds. *Shakespeare's Plays, Sonnets and Poems*. The Folger Shakespeare Library. URL: https://shakespeare.folger.edu (visited on 05/29/2022).
- [14] Tiago P. Peixoto. *The Netzschleuder Network Catalogue and Repository*. 2020. URL: https://networks.skewed.de/.
- [15] Ryan Rossi and Nesreen Ahmed. "The Network Data Repository with Interactive Graph Analytics and Visualization". In: *Twenty-Ninth AAAI Conference on Artificial Intelligence*. 2015, pp. 4292–4293.
- [16] William Shakespeare. *The Complete Works of Shakespeare*. Ed. by W. J. Craig. Oxford, United Kingdom: Oxford University Press, 1916.
- [17] Balasubramaniam Srinivasan, Da Zheng, and George Karypis. "Learning over Families of Sets—Hypergraph Representation Learning for Higher Order Tasks". In: *Proceedings of the SIAM International Conference on Data Mining (SDM)*. 2021, pp. 756–764.
- [18] Leo Torres et al. "The Why, How, and When of Representations for Complex Systems". In: *SIAM Review* 63.3 (2021), pp. 435–485.

A Data Documentation

All accessibility, hosting, and licensing information for HYPERBARD is summarized in Table 2.

Dataset Hosting Platform	Zenodo
Dataset Homepage	https://hyperbard.net
Dataset Tutorials	https://github.com/hyperbard/tutorials
Dataset DOI (original version)	10.5281/zenodo.6627159
Dataset DOI (latest version)	10.5281/zenodo.6627158
Dataset License	CC BY-NC 4.0
Code Hosting Platform	GitHub (maintenance), Zenodo (releases)
Code Repository	https://github.com/hyperbard/hyperbard
Code Documentation	https://hyperbard.readthedocs.io/en/latest/
Code DOI (original release)	10.5281/zenodo.6627161
Code DOI (latest release)	10.5281/zenodo.6627160
Code License	BSD 3-Clause

Table 2: Accessibility, hosting, and licensing information for HYPERBARD.

A.1 Datasheet

Our documentation follows the *Datasheets for Datasets* framework [7], omitting the questions referring specifically to data related to people.¹ For conciseness, unless otherwise indicated, the term *graph* refers to both *graphs* and *hypergraphs*.

A.1.1 Motivation

For what purpose was the dataset created? *Was there a specific task in mind? Was there a specific gap that needed to be filled? Please provide a description.*

HYPERBARD was created to study the effects of modeling choices in the graph data curation process on the outputs produced by graph learning, graph mining, and network analysis algorithms.

There was no specific task in mind; rather, all classic graph learning, graph mining, and network analysis tasks were considered to be in scope. These tasks include, e.g., centrality ranking, outlier detection, clustering, similarity assessment, and standard statistical summarization, each for nodes, edges, and graphs, as well as variants of node classification, link prediction, or graph classification.

HYPERBARD was designed to fill a specific gap: Although there were myriad freely available graph datasets, to the best of our knowledge, none of them contained

- several different relational data representations,
- of the same underlying raw data,
- derived in a principled and well-documented manner,
- from each of several raw data instances belonging to a natural collection,
- where the raw data is intuitive and interpretable.

Who created the dataset (e.g., which team, research group) and on behalf of which entity (e.g., company, institution, organization)?

Corinna Coupette and Bastian Rieck created the dataset as part of their research.

¹When construed broadly (as suggested by Gebru et al.), our raw data relates to people because the plays were written by William Shakespeare. The people-specific datasheet questions, however, are ill-suited for our scenario, in which the raw data consists of literary works conceived by someone who died several centuries ago.

Who funded the creation of the dataset? *If there is an associated grant, please provide the name of the grant or and the grant name and number.*

The creation of the dataset was indirectly funded by the institutions employing the dataset authors, i.e., the Max Planck Institute for Informatics (Corinna Coupette) and the Institute of AI for Health, Helmholtz Munich. There are no associated grants.

Any other comments?

None.

A.1.2 Composition

What do the instances that comprise the dataset represent (e.g., documents, photos, people, countries)? Are there multiple types of instances (e.g., movies, users, and ratings; people and interactions between them; nodes and edges)? Please provide a description.

Each instance represents a play attributed to William Shakespeare as a graph, and there are multiple different graph representations per play. In some graphs (i.e., hypergraphs and graphs derived from clique expansions of hypergraphs), nodes represent characters, and (hyper)edges represent that characters were on stage at the same time in some part of the play. In other graphs (i.e., graphs derived from star expansions of hypergraphs), nodes represent characters or parts of a play, and an edge indicates that a character was on stage in that part of the play. The representations provided differ not only in their semantic mapping (what are the nodes and edges) but also in their granularity (what parts of the play are modeled as edges resp. nodes) and in their expressivity (what additional information is associated with nodes and edges); see Table 1 in the HYPERBARD paper.

How many instances are there in total (of each type, if appropriate)?

There are 37 plays in the raw data; 17 comedies, 10 historical plays, and 10 tragedies. Each play is represented as a graph in (at least) 18 different ways, for a total of 666 graph representations.

Does the dataset contain all possible instances or is it a sample (not necessarily random) of instances from a larger set? If the dataset is a sample, then what is the larger set? Is the sample representative of the larger set (e.g., geographic coverage)? If so, please describe how this representativeness was validated/verified. If it is not representative of the larger set, please describe why not (e.g., to cover a more diverse range of instances, because instances were withheld or unavailable).

The dataset contains graph representations of all plays attributed to William Shakespeare by the Folger Shakespeare Library (see https://folgerpedia.folger.edu/William_Shakespeare%27s_plays), with the exception of lost plays and the comedy *The Two Noble Kingsmen*—a collaboration between Shakespeare and John Fletcher that is not currently provided in the TEI simple format by Folger Digital Texts.

What data does each instance consist of? *"Raw" data (e.g., unprocessed text or images) or features? In either case, please provide a description.*

Each instance, i.e., each of Shakespeare's plays, is represented by a set of files: one raw data file containing the text of the play as an XML encoded using the TEI Simple format, taken from Folger Digital Texts without modification, three CSV files containing preprocessed data, and 19 CSV files containing node lists and edge lists to construct different graph representations.

Consequently, dataset is distributed using the following folder structure:

- rawdata: contains 37 raw data XML files encoded in TEI simple.
- data: contains 3.37 preprocessed data files derived from files in rawdata.
- graphdata: contains 19.37 node and edge lists to construct graph representations from the files in data.
- metadata: contains playtypes.csv, mapping play identifiers to play types (comedy, history, or tragedy).

Python code to reproduce all graph representations and load them as *networkx* or *hypernetx* graphs is maintained in a GitHub repository (https://github.com/hyperbard/hyperbard), and code releases are archived via Zenodo (10.5281/zenodo.6627160).

Is there a label or target associated with each instance? If so, please provide a description.

There are labels corresponding to the type of play (one of {comedy, history, tragedy}), which could be used to partition the data for exploration, or as targets in classification tasks.

Is any information missing from individual instances? *If so, please provide a description, explaining why this information is missing (e.g., because it was unavailable). This does not include intentionally removed information, but might include, e.g., redacted text.*

There is no missing information.

Are relationships between individual instances made explicit (e.g., users' movie ratings, social network links)? If so, please describe how these relationships are made explicit.

When considering plays as instances, no relationships between individual instances are made explicit. When considering characters or parts of plays as instances, however, relationships between characters, or between characters and parts of plays are made explicit in the graph representations, exploiting the TEI Simple encoding of that data and the annotations provided in the XML attributes.

Are there recommended data splits (e.g., training, development/validation, testing)? If so, please provide a description of these splits, explaining the rationale behind them.

There are no recommended data splits for the current release.

Are there any errors, sources of noise, or redundancies in the dataset? *If so, please provide a description.*

The raw data contain some errors and redundancies in the XML encoding. Errors include redundant XML tags (e.g., doubly-wrapped <div> tags), but also character entries or exits not explicitly annotated. Redundancies result from the choice, made by the creators of Folger Digital Texts, to encode some information conveyed in the raw text also as attributes or separate XML tags (e.g., a character who speaks is encoded both as an attribute of the tag wrapping the speech and as an XML tag wrapping the name of the speaker).

There are two notable sources of noise affecting the preprocessed data and the graph data, both of which relate to our handling of stage directions—i.e., our processing of the XML attributes of <stage> tags in the raw data.

First, to determine which characters are on stage when a word is spoken, we primarily rely on the contents of who attributes in the <stage> tags of the raw data marked with type="entry" resp. type="exit". The who attributes, however, are sometimes *semantically* incomplete, i.e., they may reflect Shakespeare's original stage directions accurately, but the original stage directions do not mention implied character movements (such as the exit of a side character or the exit of characters that died or fell unconscious at the end of a scene). To limit the impact of this noise source on our graph representations, we "flush" characters when a new scene starts (to handle missing exits) and ensure that the speaker is always on stage (to handle missing entries, some of which are also introduced by our character flushing policy).

Second, in our directed graph representations, where edges encode speaking and being spoken to, we equate being on stage while a word is spoken with hearing the word. Thus, we do not account for the impact of some stage directions concerning delivery, e.g., stage directions indicating that speech is inaudible for some or all other characters on stage, on the information flow our directed graph representations purport to capture. In the TEI simple encoding of our raw data, such stage directions are annotated with type="delivery", but there is no indication of who can hear the words so delivered in the XML annotations. There are 2 200 XML tags annotated with type="delivery" (i.e., 60 delivery modifications per play on average). As modifications to delivery are sometimes crucial to drive the plot (e.g., by setting up misunderstandings), the impact of this noise source should not be underestimated, but it affects only our directed graph representations, which might be cautiously interpreted as "upper bounds" on the information flow between the characters on stage.

These sources of noise detailed above could likely be eliminated, to a large extent, by a more sophisticated parsing of the stage directions. This parsing could leverage, e.g., natural language processing methods to supplement the XML annotations. We plan to implement this improvement for a future dataset release.

Is the dataset self-contained, or does it link to or otherwise rely on external resources (e.g., websites, tweets, other datasets)? If it links to or relies on external resources, a) are there guarantees that they will exist, and remain constant, over time; b) are there official archival versions of the complete dataset (i.e., including the external resources as they existed at the time the dataset was created); c) are there any restrictions (e.g., licenses, fees) associated with any of the external resources and any restrictions associated with them, as well as links or other access points, as appropriate.

The dataset is self-contained. The raw data stem from Folger Digital Texts, maintained by the Folger Shakespeare Library and released under the CC BY-NC 3.0 Unported license, and they are redistributed without modifications as part of the HYPERBARD dataset. All other data are derived from the raw data, and the CC BY-NC 3.0 Unported license does not impose any additional restrictions. As part of our dataset maintenance (see below), we will regularly check Folger Digital Texts for modifications, and we will recompute and redistribute an updated HYPERBARD dataset under a versioned DOI whenever we detect changes.

Does the dataset contain data that might be considered confidential (e.g., data that is protected by legal privilege or by doctor-patient confidentiality, data that includes the content of individuals' non-public communications)? If so, please provide a description.

The dataset does not contain data that might be considered confidential.

Does the dataset contain data that, if viewed directly, might be offensive, insulting, threatening, or might otherwise cause anxiety? If so, please describe why.

The raw data, i.e., Shakespeare's plays, contain scenes that might be considered offensive, insulting, threatening, or otherwise anxiety-inducing from a contemporary perspective. For example, there is considerable controversy in the humanities around whether *The Taming of the Shrew* is misogynistic, and the main female protagonist's final speech on female submissiveness (Act V, Scene 2, II. 136–179) might cause discomfort to modern readers. Moreover, the corpus uses words that might be considered derogatory or offensive from a contemporary perspective. The preprocessed data, however, disassembles the original text, such that (offensive) play content is no longer immediately apparent when the data is viewed directly.

Any other comments?

The entire dataset takes up roughly 365 MB when uncompressed, and 30 MB when compressed.

A.1.3 Collection Process

How was the data associated with each instance acquired? Was the data directly observable (e.g., raw text, movie ratings), reported by subjects (e.g., survey responses), or indirectly inferred/derived from other data (e.g., part-of-speech tags, model-based guesses for age or language)?

The raw data associated with each instance was acquired from Folger Digital Texts as XML files encoded in TEI Simple format. This format contains both raw text and structural, linguistic, and semantic annotations embedded in XML tags or XML attributes. Hence, it was partially directly observable (e.g., the raw text and its structure) and partially derived from other data (e.g., the XML tags and their attributes). The preprocessed data and the graph data were derived from the raw data.

If the data was reported by subjects or indirectly inferred/derived from other data, was the data validated/verified? If so, please describe how.

To the extent that the raw data were indirectly inferred or derived from other data, validation was performed by the specialists from Folger Digital Texts. The preprocessed data and the graph data were validated by unit tests and manual inspection aided by visualizations (which also led us to discover the noise sources detailed above).

What mechanisms or procedures were used to collect the data (e.g., hardware apparatuses or sensors, manual human curation, software programs, software APIs)? How were these mechanisms or procedures validated?

The raw data was bulk downloaded in TEI Simple format as a ZIP archive from the Folger Digital Texts downloads section, and Folger Digital Texts compiled the raw data through computer-assisted manual curation. The bulk download was checked manually to ensure that the extracted archive contained one XML file per play, as expected. The code creating the preprocessed data from the raw data and the graph representations from the preprocessed data is almost completely unit tested.

If the dataset is a sample from a larger set, what was the sampling strategy (e.g., deterministic, probabilistic with specific sampling probabilities)?

The data is not a sample from a larger set.

Who was involved in the data collection process (e.g., students, crowdworkers, contractors) and how were they compensated (e.g., how much were crowdworkers paid)?

Only Corinna Coupette and Bastian Rieck, the dataset authors, were involved in the data collection process.

Over what timeframe was the data collected? Does this timeframe match the creation timeframe of the data associated with the instances (e.g., recent crawl of old news articles)? If not, please describe the timeframe in which the data associated with the instances was created.

The raw data was collected through one download call to

https://shakespeare.folger.edu/downloads/teisimple/shakespeares-works_TEIsimple_FolgerShakespeare.zip in June 2022, and the preprocessed data and the graph data were derived from the raw data by running a code pipeline, also in June 2022. This timeframe does not match the creation timeframe of the raw data, which, though internal to the Folger Shakespeare Library, spans at least several months in 2020. It also does not match the creation timeframe of Shakespeare's plays, which spans several decades in the 16th and 17th centuries.

Were any ethical review processes conducted (e.g., by an institutional review board)? If so, please provide a description of these review processes, including the outcomes, as well as a link or other access point to any supporting documentation.

No ethical review processes were conducted.

Any other comments?

None.

A.1.4 Preprocessing/Cleaning/Labeling

Was any preprocessing/cleaning/labeling of the data done (e.g., discretization or bucketing, tokenization, part-of-speech tagging, SIFT feature extraction, removal of instances, processing of missing values)? If so, please provide a description. If not, you may skip the remaining questions in this section.

Our data preprocessing consists of two steps.

- 1. Transform raw XML data into preprocessed CSV data (rawdata→data). Script: run_preprocessing.py
 - (a) Extract the cast list from the TEI Simple XML and store it as a CSV. (This is technically unnecessary to generate our graph representations, but it gives a convenient overview of the characters occurring in the play.)
 Function: get_cast_df
 Artifact: data/{play}.cast.csv
 - (b) Parse the TEI Simple XML into a table containing one row per descendant of the TEI Simple <body> tag, and the tag names and XML attributes of all XML tags of interest (eliminating redundant XML elements), plus the text content of all XML tags that are

leaves, as columns. Annotate the result with information on the act and scene in which the tag occurs, the characters on stage when the tag occurs, and the speaker(s), if any. Function get_raw_xml_df

- Artifact: data/{play}.raw.csv
- (c) Transform the artifact from the previous step into a table with one row per setting on stage, where a setting is a stretch of the play without changes to the speaker or to the group of characters on stage, and information on the setting as well as the number of lines and tokens spoken in that setting as columns. Artifact: data/{play}.agg.csv
- 2. Transform preprocessed CSV data into node and edge CSV files for graph construction (data-graphdata).

The artifacts resulting from this step are generally labeled {play}_{semantic mapping}_{granularity}_{expressivity}.{list type}.csv, omitting the expressivity (and granularity) components in node lists if all different graph representations with a given semantic mapping (and granularity) use the same set of nodes.

(a) Create node lists and edge lists for different graph representations in CSV format from data/{play}.agg.csv artifacts.

Script: create_graph_representations.py
Artifacts:

- graphdata/{play}_ce-group-mw.edges.csv
- graphdata/{play}_ce-group-w.edges.csv
- graphdata/{play}_ce-scene-mw.edges.csv
- graphdata/{play}_ce-scene-w.edges.csv
- graphdata/{play}_ce.nodes.csv
- graphdata/{play}_se-group-w.edges.csv
- graphdata/{play}_se-group.nodes.csv
- graphdata/{play}_se-scene-w.edges.csv
- graphdata/{play}_se-scene.nodes.csv
- graphdata/{play}_se-speech-mwd.edges.csv
- graphdata/{play}_se-speech-wd.edges.csv
- graphdata/{play}_se-speech.nodes.csv
- (b) Create node lists and edge lists for different hypergraph representations in CSV format from data/{play}.agg.csv artifacts. Script: create_hypergraph_representations.py

Artifacts:

- graphdata/{play}_hg-group-mw.edges.csv
- graphdata/{play}_hg-group-mw.node-weights.csv
- graphdata/{play}_hg-scene-mw.edges.csv
- graphdata/{play}_hg-scene-mw.node-weights.csv
- graphdata/{play}_hg-speech-mwd.edges.csv
- graphdata/{play}_hg-speech-wd.edges.csv
- graphdata/{play}_hg.nodes.csv

Was the "raw" data saved in addition to the preprocessed/cleaned/labeled data (e.g., to support unanticipated future uses)? If so, please provide a link or other access point to the "raw" data.

The raw data was saved, and it is distributed along with the preprocessed data in the dataset available from Zenodo under a versioned DOI: 10.5281/zenodo.6627158.

Is the software that was used to preprocess/clean/label the data available? If so, please provide a link or other access point.

The software used to transform the raw data into the preprocessed data, and the preprocessed data into the graph data representations, is available on GitHub in the following repository: https://github.com/hyperbard/hyperbard.

All code releases are also available on Zenodo under a versioned DOI: 10.5281/zenodo.6627160.

Any other comments?

All data preprocessing can be completed in a couple of minutes even on older commodity hardware. We used a 2016 MacBook Pro with a 2.9 GHz Quad-Core Intel Core i7 processor and 16 GB RAM.

A.1.5 Uses

Has the dataset been used for any tasks already? If so, please provide a description.

In the paper introducing HYPERBARD, the dataset has been used to demonstrate the differences between rankings of characters by degree that result from different modeling choices made when transforming raw data into graphs.

Is there a repository that links to any or all papers or systems that use the dataset? If so, please provide a link or other access point.

Papers or systems known to use dataset will be collected on https://hyperbard.net and on GitHub.

What (other) tasks could the dataset be used for?

HYPERBARD was designed for inquiries into the stability of algorithmic results under different reasonable representations of the underlying raw data, i.e., to enable *representation robustness checks* for graph learning, graph mining, and network analysis methods. In this role, it could generally be used for all graph learning, graph mining, and network analysis tasks identified as *in scope* in the motivation section.

Is there anything about the composition of the dataset or the way it was collected and preprocessed/cleaned/labeled that might impact future uses? For example, is there anything that a dataset consumer might need to know to avoid uses that could result in unfair treatment of individuals or groups (e.g., stereotyping, quality of service issues) or other risks or harms (e.g., legal risks, financial harms)? If so, please provide a description. Is there anything a dataset consumer could do to mitigate these risks or harms?

The quality and expressivity of the dataset is limited by the quality and expressivity of Folger Digital Texts encoded using the TEI Simple format, which could restrict usage in the digital humanities, e.g., when they are interested in the minute details of character interactions described in stage directions.

HYPERBARD contains relational data representations of Shakespeare's plays, which were written more than four centuries ago. Hence, there are no risks or harms associated with the dataset beyond the risks or harms also associated with the ongoing study of Shakespeare's works in the humanities, and the risks or harms associated with the decontextualization or overinterpretation of any dataset.

At https://hyperbard.net and on GitHub, we keep a continuously-updated list of all known dataset limitations for dataset consumers to review when deciding whether HYPERBARD is appropriate for their use case.

Are there tasks for which the dataset should not be used? If so, please provide a description.

Outside *representation robustness checks*, HYPERBARD should not be used in tasks that have no reasonable semantic interpretation in the domain of the raw data.

Any other comments?

None.

A.1.6 Distribution

Will the dataset be distributed to third parties outside of the entity (e.g., company, institution, organization) on behalf of which the dataset was created? If so, please provide a description.

The dataset was not created on behalf of any entity, and it will be distributed freely.

How will the dataset will be distributed (e.g., tarball on website, API, GitHub)? Does the dataset have a digital object identifier (DOI)?

The dataset will be distributed as a ZIP archive via Zenodo, based on code hosted on GitHub. Each dataset version and each code release will have a versioned DOI, generated automatically by Zenodo. See also Table 2.

When will the dataset be distributed?

The dataset will be distributed when the paper introducing it is submitted.

Will the dataset be distributed under a copyright or other intellectual property (IP) license, and/or under applicable terms of use (ToU)? If so, please describe this license and/or ToU, and provide a link or other access point to, or otherwise reproduce, any relevant licensing terms or ToU, as well as any fees associated with these restrictions.

The dataset will be distributed under a CC BY-NC 4.0 license, according to which others are free to

- share, i.e., copy and redistribute, and
- adapt, i.e., remix, transform, and build on the material,

provided they

- *give attribution*, i.e., give appropriate credit, provide a link to the license, and indicate if changes were made,
- do not use the material for commercial purposes, and
- add no restrictions limiting others in doing anything the license permits.

The code constructing the dataset will be distributed under a permissive BSD 3-Clause license.

Have any third parties imposed IP-based or other restrictions on the data associated with the instances? If so, please describe these restrictions, and provide a link or other access point to, or otherwise reproduce, any relevant licensing terms, as well as any fees associated with these restrictions.

The Folger Shakespeare Library has released the source of our raw data, Folger Digital Texts, under the CC BY-NC 3.0 Unported license, which has essentially the same usage conditions as our CC BY-NC 4.0 license.

Do any export controls or other regulatory restrictions apply to the dataset or to individual instances? If so, please describe these restrictions, and provide a link or other access point to, or otherwise reproduce, any supporting documentation.

No export controls or other regulatory restrictions apply.

Any other comments?

None.

A.1.7 Maintenance

Who will be supporting/hosting/maintaining the dataset?

Corinna Coupette and Bastian Rieck will be supporting, hosting, and maintaining the dataset.

How can the owner/curator/manager of the dataset be contacted (e.g., email address)?

In the interest of transparency, the preferred method to contact the dataset maintainers is by opening GitHub issues at https://github.com/hyperbard/hyperbard. Alternatively, the dataset maintainers can be reached by email to info@hyperbard.net

Is there an erratum? If so, please provide a link or other access point.

Errata will be documented at https://hyperbard.net and on GitHub.

Will the dataset be updated (e.g., to correct labeling errors, add new instances, delete instances)? If so, please describe how often, by whom, and how updates will be communicated to dataset consumers (e.g., mailing list, GitHub)?

The dataset will be updated as needed, and updates will be labeled using semantic versioning.

- A *patch version* (e.g., $0.0.1 \rightarrow 0.0.2$) is a recomputation of the latest dataset version following a non-breaking change in the underlying raw data.
- A minor version (e.g., $0.0.1 \rightarrow 0.2.0$) is an update of the latest dataset version that increases the expressivity of existing representations while maintaining all of their previously present features.
- Any other update is a *major version* (e.g., $0.0.1 \rightarrow 1.0.0$). This includes, e.g., responses to breaking changes in the underlying source data, additions of new representations, and changes to existing representations that might break dataset consumer code.

Patch versions will be created automatically using GitHub actions. Minor versions and major versions will be created by the dataset maintainers, potentially accepting pull requests or implementing feature requests filed via at https://github.com/hyperbard/hyperbard.

New releases will be communicated at https://hyperbard.net and on GitHub, and they will be available for download under a versioned DOI on Zenodo, with 10.5281/zenodo.6627158always resolving to the latest release.

If the dataset relates to people, are there applicable limits on the retention of the data associated with the instances (e.g., were the individuals in question told that their data would be retained for a fixed period of time and then deleted)? If so, please describe these limits and explain how they will be enforced.

There are no data retention limits.

Will older versions of the dataset continue to be supported/hosted/maintained? If so, please describe how. If not, please describe how its obsolescence will be communicated to dataset consumers.

Older versions of the dataset will remain hosted on Zenodo, with the relevant version of the code needed to reproduce them available in an associated GitHub release, also archived on Zenodo.

There will be basic support for older versions of the dataset, and as HYPERBARD is derived from century-old literary works, dataset maintenance amounts to dataset updates (see the paragraph on dataset updates).

If others want to extend/augment/build on/contribute to the dataset, is there a mechanism for them to do so? If so, please provide a description. Will these contributions be validated/verified? If so, please describe how. If not, why not? Is there a process for communicating/distributing these contributions to dataset consumers? If so, please provide a description.

Others can extend, augment, build on, and contribute to the dataset through the engagement mechanisms provided by GitHub.

See also https://github.com/hyperbard/hyperbard/blob/main/CONTRIBUTING.md.

Extensions, augmentations, and contributions provided via pull requests will be validated and verified by the dataset maintainers in a regular code and data review process, while changes made in independent forks will not be checked.

Contributions integrated with the HYPERBARD code repository will be visible on GitHub, and they trigger new dataset releases, in which contributors will be specifically acknowledged.

Any other comments?

None.

A.2 Hosting, License, and Maintenance Plan

For hosting and licensing information, see Table 2 and Section A.1.6. For the maintenance plan, see Section A.1.7.

A.3 Author Responsibility Statement

The dataset authors, Corinna Coupette and Bastian Rieck, bear all responsibility in case of violation of rights, etc., and they confirm that the data is released under the CC BY-NC 4.0 license, and that the code is released under the BSD 3-Clause license.

B Usage Documentation

The HYPERBARD dataset is distributed in four folders: rawdata, data, graphdata, and metadata. See Section A.1.2 for more details on the composition of the dataset. The dataset can be reproduced by cloning the GitHub repository and running make (this will also generate most figures included in the HYPERBARD paper).

In addition to the written documentation, we provide Jupyter notebook tutorials for interactive data exploration. The tutorials are hosted on GitHub at https://github.com/hyperbard/tutorials, and they can be run both locally and in a Binder, i.e., a fully configured remote environment accessible through the browser without any local setup. Launching the Binder usually takes around thirty seconds.

In the following, we explain the structure of the files in HYPERBARD's folders and detail how these files can be read. All file examples are taken from *Romeo and Juliet*, and for CSV files, all columns are described in alphabetical order.

B.1 rawdata

This folder contains XML files encoded in TEI Simple as provided by Folger Digital Texts. These files can be read with any XML parser, such as the parser from the beautifulsoup4 library in Python. All file names follow the pattern {play}_TEIsimple_FolgerShakespeare.xml.

The XML encoding is designed to meet the needs of the (digital) humanities, and hence, it is very detailed and fine-grained. For example, every word, whitespace character, and punctuation mark is contained in its own tag.

The encoding practices followed by Folger Digital Texts are described in the <encodingDesc> tag of each text. To summarize:

- The major goal of the TEI Simple encoding is to achieve interoperability with a large corpus of early modern texts derived from the Early English Books Text Creation Partnership transcriptions (i.e., it is different from *our* goal).
- The encoding is completely faithful to the readings, orthography, and punctuation of the source texts (i.e., the Shakespeare texts edited by Barbara Mowat and Paul Werstine at Folger Shakespeare Library).
- All xml:ids are corpuswide identifiers (i.e., they are unique across all our plays, too).
- Words, spaces, and punctuation characters are numbered sequentially within each play, incremented by 10 (XML attribute: n).
- Most other elements begin with an element-specific prefix, followed by a reference to the Folger Through Line Number, a sequential numbering of the numbered lines in the text. (Details omitted.)
- Spoken words are linguistically annotated with a lemma and POS tag.

Running the script compute_rawdata_xml_statistics.py in the HYPERBARD GitHub repository, which computes basic XML tag, path, and attribute statistics for the entire corpus and writes the results to the metadata folder as CSV files, provides some intuition regarding the structure of the raw data. This script also pulls the descriptions of all tags from the current TEI specification. For more information on the TEI Simple format, which has been integrated with the main TEI specification, see https://github.com/TEIC/TEI-Simple.

Example:

```
...
<sp xml:id="sp-0015" who="#SERVANTS.CAPULET.Sampson_Rom">
<sp xml:id="spk-0015">
<w xml:id="fs-rom-0002610">SAMPSON</w>
</speaker>

<lb xml:id="ftln-0015" n="1.1.1"/>
<w xml:id="ftln-0015" n="1.1.1" lemma="Gregory" ana="#n1-nn">Gregory</w>
</wr>
```

```
<pc xml:id="fs-rom-0002630" n="1.1.1">,</pc>
<c> </c>
<w xml:id="fs-rom-0002650" n="1.1.1" lemma="on" ana="#acp-p">on</w>
<c> </c>
<w xml:id="fs-rom-0002670" n="1.1.1" lemma="my" ana="#po">my</w>
<c> </c>
<w xml:id="fs-rom-0002690" n="1.1.1" lemma="word" ana="#n1">word</w>
<c> </c>
<w xml:id="fs-rom-0002710" n="1.1.1" lemma="we|will" ana="#pns|vmb">we'll</w>
<c> </c>
<w xml:id="fs-rom-0002730" n="1.1.1" lemma="not" ana="#xx">not</w>
<c> </c>
<w xml:id="fs-rom-0002750" n="1.1.1" lemma="carry" ana="#vvi">carry</w>
<c> </c>
<w xml:id="fs-rom-0002770" n="1.1.1" lemma="coal" ana="#n2">coals</w>
<pc xml:id="fs-rom-0002780" n="1.1.1">.</pc>
</sp>
• • •
```

B.2 data

This folder contains CSV files, which can be read with any CSV parser, such as the parser from the pandas library in Python.

There are three types of files: {play}.cast.csv files, {play}.raw.csv files, and {play}.agg.csv files.

B.2.1 {play}.cast.csv

A {play}.cast.csv file contains the XML identifiers and attributes of all <castItem> tags found in a {play}_TEIsimple_FolgerShakespeare.xml file. It gives an overview of the characters occurring in a play, and it can be used to count the number of characters (including characters that do not speak) or to build a hierarchy of characters and character groups.

Rows correspond to characters or character groups.

Columns in alphabetical order:

- corresp: group (i.e., another cast item) to which a given cast item belongs, if any (XML attribute abbreviating "corresponds").
 Type: String or NaN (if the cast item does not belong to any other cast item).
- xml:id: unique identifier of the cast member. Type: String.

Note that the data in each of these columns does *not* start with a # sign. This contrasts with *references* to the xml:ids in the attributes of other XML tags in the raw data XML files, which *do* start with a # sign (to indicate the referencing).

Example:

```
xml:id,corresp
ATTENDANTS.PRINCE_Rom,ATTENDANTS_Rom
ATTENDANTS_Rom,
Apothecary_Rom,
Benvolio_Rom,
Boy_Rom,
...
```

B.2.2 {play}.raw.csv

A {play}.raw.csv file contains the descendants of the <body> tag found in a {play}_TEIsimple_FolgerShakespeare.xml file, with redundancies resulting from the encoding format eliminated, and additional information to build graph representations annotated. It provides a disaggregated tabular overview of the information underlying our graph representations, and it serves as the basis of its corresponding {play}.agg.csv file.

Rows correspond to instances of XML tags.

Columns in alphabetical order:

- act: Derived attribute. The number of the act in which the tag occurs. An integer in [5] for all tags in the main part of the play. 0 for tags occurring before the first act (e.g., in a prologue or an induction), 6 for tags occurring after the fifth act (e.g., in an epilogue). Type: Non-negative integer.
- ana: Original attribute. If the tag wraps a spoken word, the POS tag of that word (XML attribute abbreviating "analysis"). Type: String or NaN (if the tag does not wrap a spoken word).
- lemma: Original attribute. If the tag wraps a spoken word, the lemma of that word. Type: String or NaN (if the tag does not wrap a spoken word).
- n: Original attribute. A label for the element, not necessarily unique. Type: String, positive integer (for <div> tags representing acts or scenes), or NaN (e.g., for <c> tags wrapping whitespace characters).
- onstage: Derived attribute. Whitespace-separated list of characters on stage when the tag occurs.

Type: String or NaN.

- part: Original attribute. Rare and not of interest for graph building. Type: String or NaN.
- prev: Original attribute. Rare and not of interest for graph building. Type: String or NaN.
- rendition: Original attribute. Rare and not of interest for graph building. Type: String or NaN.
- scene: Derived attribute. The number of the scene in which the tag occurs. 0 if the tag does not occur in a scene. Type: Non-negative integer.
- speaker: Derived attribute. Whitespace-separated list of characters who are speaking when a tag occurs. Note that several characters can speak at the same time, although the overwhelming majority of speech in the corpus is uttered by only one speaker. Type: String or NaN.
- stagegroup_raw: Derived attribute. Number stating how many changes in the set of characters on stage we have already witnessed when a tag occurs (i.e., the same set of characters can occur in different stage groups). Relevant for sorting and aggregation. Type: Non-negative integer.
- tag: Original entity. The name of the XML tag to which the row corresponds. Type: String.
- text: Original text content. Type: String or NaN (if a tag is not a leaf in the XML tree).
- type: Original attribute. Used to give details on <div> and <stage> tags, e.g., distinguish between acts and scenes, and mark stage directions as, e.g., character entry or exit. Type: String or NaN.
- who: Original attribute giving information on characters who act, transformed into a set. Will become whitespace-separated list in future releases. Type: Set of strings or NaN.

 xml:id: Original XML identifier. Note that instances of some XML tags, including <div> and <c> tags, do not have XML identifiers.
 Type: String or NaN.

Example:

- tag,type,n,text,xml:id,who,lemma,ana,part,rendition,prev,act,scene, onstage,stagegroup_raw,speaker
- sp,,,,sp-0015,{'#SERVANTS.CAPULET.Sampson_Rom'},,,,,1,1,#SERVANTS. CAPULET.Gregory_Rom #SERVANTS.CAPULET.Sampson_Rom,3,#SERVANTS. CAPULET.Sampson_Rom
- p,,,p-0015,,,,,1,1,#SERVANTS.CAPULET.Gregory_Rom #SERVANTS. CAPULET.Sampson_Rom,3,
- lb,,1.1.1,,ftln-0015,,,,,1,1,#SERVANTS.CAPULET.Gregory_Rom # SERVANTS.CAPULET.Sampson_Rom,3,#SERVANTS.CAPULET.Sampson_Rom
- w,,1.1.1,Gregory,fs-rom-0002620,,Gregory,#n1-nn,,,,1,1,#SERVANTS. CAPULET.Gregory_Rom #SERVANTS.CAPULET.Sampson_Rom,3,#SERVANTS. CAPULET.Sampson_Rom
- pc,,1.1.1,",",fs-rom-0002630,,,,,1,1,#SERVANTS.CAPULET.Gregory_Rom #SERVANTS.CAPULET.Sampson_Rom,3,#SERVANTS.CAPULET.Sampson_Rom
- c,,, ,,,,,,1,1,#SERVANTS.CAPULET.Gregory_Rom #SERVANTS.CAPULET. Sampson_Rom,3,
- w,,1.1.1,on,fs-rom-0002650,,on,#acp-p,,,,1,1,#SERVANTS.CAPULET. Gregory_Rom #SERVANTS.CAPULET.Sampson_Rom,3,#SERVANTS.CAPULET. Sampson_Rom
- c,,, ,,,,,,1,1,#SERVANTS.CAPULET.Gregory_Rom #SERVANTS.CAPULET. Sampson_Rom,3,
- • •

B.2.3 {play}.agg.csv

A {play}.agg.csv file contains a condensed and filtered view of its corresponding {play}.raw.csv file, focusing only on spoken words. It provides an *aggregated* tabular overview of the information underlying our graph representations, and it serves as the basis of all files in the graphdata folder. In contrast to the {play}.raw.csv file, which contains some original attributes, {play}.agg.csv contains only derived attributes.

Rows correspond to *settings* (or *speech acts*), i.e., maximal sequences of words in which neither the speaker(s) nor the group of characters on stage change.

Columns in alphabetical order:

- act: The same as act in {play}.raw.csv.
- n_lines: The number of lines spoken in a setting. Type: Positive integer.
- n_tokens: The number of tokens spoken in a setting.
 Type: Positive integer.
- onstage: The same as onstage in {play}.raw.csv.
- scene: The same as scene in {play}.raw.csv.
- setting: Number stating how many changes in the tuple (set of characters on stage, speaker) we have seen when the words summarized in this row occur, plus 1 (for consistency with the numbering in stagegroup).
 Type: Positive integer.
- speaker: The same as speaker in {play}.raw.csv.
- stagegroup: The contents of the stagegroup_raw column, renumbered to be consecutive in {play}.agg.csv, starting with 1. Type: Positive integer.

- stagegroup_raw: The same as stagegroup_raw in {play}.raw.csv.

Example:

- 0,0,1,1,1,#Chorus_Rom,#Chorus_Rom,14,106
- 1,1,2,3,2,#SERVANTS.CAPULET.Gregory_Rom #SERVANTS.CAPULET.
- Sampson_Rom, #SERVANTS.CAPULET.Sampson_Rom, 1,8
- 1,1,2,3,3,#SERVANTS.CAPULET.Gregory_Rom #SERVANTS.CAPULET. Sampson_Rom,#SERVANTS.CAPULET.Gregory_Rom,1,7
- 1,1,2,3,4,#SERVANTS.CAPULET.Gregory_Rom #SERVANTS.CAPULET.
- Sampson_Rom, #SERVANTS.CAPULET.Sampson_Rom, 1,9
- 1,1,2,3,5,#SERVANTS.CAPULET.Gregory_Rom #SERVANTS.CAPULET. Sampson_Rom,#SERVANTS.CAPULET.Gregory_Rom,2,10

B.3 graphdata

This folder contains CSV files, which can be read with any CSV parser, such as the parser from the pandas library in Python.

For each play, the folder holds all files needed to generate the representations listed in Table 1, i.e.:

- Files to construct *clique expansions* (ce, i.e., character co-occurrence networks):
 - {play}_ce-group-mw.edges.csv:
 Weighted multi-edges for clique expansions aggregated at the stage group level.
 Use to generate ce-group-{mb,mw} representations.
 - {play}_ce-group-w.edges.csv:
 Count-weighted edges for clique expansions aggregated at the stage group level.
 Use to generate ce-group-b representations (or ce-group-w representations for easier plotting of ce-group-mb representations if the edge order does not matter).
 - {play}_ce-scene-mw.edges.csv:
 Weighted multi-edges for clique expansions aggregated at the scene level.
 Use to generate ce-scene-{mb,mw} representations.
 - {play}_ce-scene-w.edges.csv:
 Count-weighted edges for clique expansions aggregated at the scene level.
 Use to generate ce-scene-b representations (or ce-scene-w representations for easier plotting of ce-scene-mb representations if the edge order does not matter).
 - {play}_ce.nodes.csv:
 Nodes for all clique expansions.
 Use to generate all ce-* representations.
- Files to construct *star expansions* (se, i.e., bipartite graphs with characters and text units as node sets):
 - {play}_se-group-w.edges.csv:
 Edges for star expansions aggregated at the stage group level.
 Use to generate se-group-{b,w} representations.
 - {play}_se-group.nodes.csv:
 Nodes for star expansions aggregated at the stage group level.
 Use to generate se-group-{b,w} representations.
 - {play}_se-scene-w.edges.csv:
 Edges for star expansions aggregated at the scene level.
 Use to generate se-scene-{b,w} representations.
 - {play}_se-scene.nodes.csv:
 Nodes for star expansions aggregated at the scene level. The character nodes are the same as for {play}_se-group.nodes.csv, but the text unit nodes differ.
 Use to generate se-scene-{b,w} representations.
 - {play}_se-speech-mwd.edges.csv:
 Directed multi-edges for star expansions aggregated at the speech act level. Multi-edges

can occur because there exists one edge per speech act, but text unit nodes are resolved at the stage group level, and one stage group can contain several speech acts. Use to generate the se-speech-mwd representation.

- {play}_se-speech-wd.edges.csv:

Directed edges for star expansions aggregated at the speech act level, with multi-edges aggregated into edge weights.

Use to generate the se-speech-wd representation.

- {play}_se-speech.nodes.csv:

Nodes for star expansions aggregated at the speech act level. The same as {play}_se-group.nodes.csv; provided separately to facilitate the matching between node and edge files.

Use to generate se-speech-{wd,mwd} representations.

- Files to construct *hypergraphs* (hg, i.e., generalized graph representations allowing edges with cardinalities in N):
 - {play}_hg-group-mw.edges.csv:
 Edges for hypergraph representations resolved at the stage group level.
 Use to generate hg-group-{mb,mw} representations.
 - {play}_hg-group-mw.node-weights.csv:

Edge-specific node weights for hypergraph representations resolved at the stage group level.

Use to generate hg-group-{mb,mw} representations with edge-specific node weights.

- {play}_hg-scene-mw.edges.csv:
 Edges for hypergraph representations resolved at the scene level.
 Use to generate hg-scene-{mb,mw} representations.
- {play}_hg-scene-mw.node-weights.csv:
 Edge-specific node weights for hypergraph representations resolved at the scene level.
 Use to generate hg-scene-{mb,mw} representations with edge-specific node weights.
- {play}_hg-speech-mwd.edges.csv:
 Directed, weighted multi-edges for hypergraph representations resolved at the speech act level, where both the source and the target can contain multiple nodes.
 Use to generate the hg-speech-mwd representation.
- {play}_hg-speech-wd.edges.csv:

Directed, weighted edges for hypergraph representations resolved at the speech act level, where both the source and the target can contain multiple nodes, with multi-edges aggregated into edge weights

- Use to generate the hg-speech-wd representation.
- {play}_hg.nodes.csv: Nodes for all hypergraph representations. Technically redundant because hyperedges can have cardinality 1, too, such that all nodes can be derived from the edge lists. Provided with global node weights for convenience. Use to generate all hg-* representations.

The rows in each file represent either nodes or edges.

The columns in the individual files differ depending on the *semantic mapping*, the *granularity*, and the *expressivity* of the file contents, all of which are expressed in the file name (cf. Table 1), but the column semantics should be intuitive in light of the details on the {play}.agg.csv file columns given above. Note the following conventions for column names in edge lists:

- For clique and star expansions, if the graph is undirected, the nodes are called node1 and node2, and if the graph is directed, the nodes are called source and target.
- If edges are count-weighted, the weight column is called count, otherwise, the columns n_tokens and n_lines can both serve as edge weights.
- For multi-edges in clique and star expansions, the column edge_index ensures that there are no duplicate rows. In hypergraphs, this is ensured by the setting column.

Finally, when working with the edge lists, please refer to the *expressivity* column in Table 1 to check whether the edge ordering in any particular file is intrinsically meaningful.

Examples:

- Nodes for clique expansions:

```
node
#ATTENDANTS.PRINCE_Rom
#ATTENDANTS_Rom
#Apothecary_Rom
#Benvolio_Rom
#Boy_Rom
...
```

- Edges for clique expansions (here: ce-group-mw):

```
node1,node2,key,act,scene,stagegroup,n_tokens,n_lines,edge_index
#SERVANTS.CAPULET.Gregory_Rom,#SERVANTS.CAPULET.Sampson_Rom,0,1,1,2,254,33,2
#SERVANTS.CAPULET.Gregory_Rom,#SERVANTS.CAPULET.Sampson_Rom,1,1,1,3,149,25,3
#SERVANTS.CAPULET.Gregory_Rom,#SERVANTS.MONTAGUE.1_Rom,0,1,1,3,149,25,3
#SERVANTS.CAPULET.Gregory_Rom,#SERVANTS.MONTAGUE.Abram_Rom,0,1,1,3,149,25,3
#SERVANTS.CAPULET.Sampson_Rom,#SERVANTS.MONTAGUE.1_Rom,0,1,1,3,149,25,3
...
```

- Nodes for star expansions (here: se-group):

```
node,node_type
#ATTENDANTS.PRINCE_Rom,character
#ATTENDANTS_Rom,character
#Apothecary_Rom,character
...
0.00.0001,text_unit
1.01.0002,text_unit
1.01.0003,text_unit
...
```

- Edges for star expansions (here: se-speech-mwd):

```
source,target,key,n_lines,n_tokens,edge_index,edge_type
#Chorus_Rom,0.00.0001,0,14,106,1,active
#SERVANTS.CAPULET.Sampson_Rom,1.01.0002,0,1,8,2,active
1.01.0002,#SERVANTS.CAPULET.Gregory_Rom,0,1,8,2,passive
#SERVANTS.CAPULET.Gregory_Rom,1.01.0002,0,1,7,3,active
1.01.0002,#SERVANTS.CAPULET.Sampson_Rom,0,1,7,3,passive
...
```

- Nodes for hypergraphs:

```
node,n_tokens_onstage,n_tokens_speaker,n_lines_onstage,n_lines_speaker
#ATTENDANTS.PRINCE_Rom,1147,0,150,0
#ATTENDANTS_Rom,905,0,121,0
#Apothecary_Rom,224,53,29,7
#Benvolio_Rom,5671,1160,771,161
#Boy_Rom,905,0,121,0
```

- Edge-specific node weights for hypergraphs (here: hg-scene-mw):

```
act,scene,node,n_tokens_speaker,n_lines_speaker,n_tokens_onstage,n_lines_onstage
0,0,#Chorus_Rom,106,14,106,14
1,1,#Benvolio_Rom,376,52,1403,189
1,1,#CITIZENS_Rom,16,2,237,32
1,1,#Capulet_Rom,26,3,221,30
1,1,#LadyCapulet_Rom,10,2,221,30
...
```

- Edges for hypergraphs (here: hg-speech-mwd):

```
act,scene,stagegroup,setting,speaker,onstage,n_tokens,n_lines
0,0,1,1,#Chorus_Rom,#Chorus_Rom,106,14
1,1,2,2,#SERVANTS.CAPULET.Sampson_Rom,#SERVANTS.CAPULET.Gregory_Rom
    #SERVANTS.CAPULET.Gregory_Rom,#SERVANTS.CAPULET.Gregory_Rom
    #SERVANTS.CAPULET.Sampson_Rom,7,1
1,1,2,4,#SERVANTS.CAPULET.Sampson_Rom,9,1
...
```

B.4 metadata

This folder currently contains exactly one CSV file, which maps play identifiers to play types. The file can be read with any CSV parser, such as the parser from the pandas library in Python, but since its provenance is documented as a comment at the start of the file, the # character needs to be passed to the parser as a comment character.

Rows correspond to plays.

Columns in alphabetical order:

- play_name: The name of the play, as used to fill the {play} placeholder in all play-specific file names.
 Type: String.
- play_type: The type of the play. One of {comedy, history, tragedy}.
 Type: String.

C Play Documentation

C.1 Inspirations

The play deliberately adopts and adapts ideas and text fragments from Shakespeare's works and other popular texts. These are:

- Dramatis Personæ: Three deadlines \sim three witches from Shakespeare's *Macbeth*
- Induction: Framing device used in Shakespeare's The Taming of the Shrew
- Act I, Scene II, l. 32: A phrase famously *attributed* to Martin Luther
- Act II, Scene I, l. 127: Allusion to a series of sketches from Monty Python's Flying Circus
- Act II, Scene III, ll. 159-179: Jon's speech from Shakespeare's As You Like It
- Act II, Scene IV, ll. 184–191: Faust's speech from Goethe's Faust I
- Act III, Scene I, ll. 303-316: Ariel's Song from Shakespeare's The Tempest
- Act III, Scene I, ll. 319-332: Hamlet's monologue from Shakespeare's Hamlet
- Act IV, Scene III, 1. 370: Juliet addressing Romeo in Shakespeare's Romeo and Juliet
- Act IV, Scene III, ll. 401-402: Pieces from Jon's interactions in Shakespeare's As You Like It
- Act V, Scene I, Il. 416–429: Shakespeare's Full Many a Glorious Morning Have I Seen (Sonnet 33)
- Act V, Scene II, ll. 424-432: Macbeth's monologue from Shakespeare's Macbeth

C.2 Style

Our layout follows the Oxford Shakespeare from 1916 [16] (whose text sometimes differs from the Folger Shakespeare underlying our data [13], especially in the stage directions). We adopt the basic language patterns characteristic of Shakespeare's plays, using primarily blank verse, i.e., non-rhyming verse in iambic pentameter with feminine endings allowed, but also prose and rhyming verse. Our main character switches between blank verse and prose depending on their internal state. Longer passages of rhyming verse occur in song and sonnet adaptations (see Section C.1); shorter passages of rhyming verse are scattered throughout the play. We generally use Modern American English, sprinkled with brief interludes of Old British English.